

# Slim Canopy Mount LED Light Fixture

Ushio America's SCM series slim canopy mount LED light fixture is DLC<sup>®</sup> qualified and UL listed for wet locations with an IP65 rating, making it ideal for outdoor areas such as parking garages, walkways and building entrances.

The SCM LED light fixtures are built tough with an elegant appearance. They have a low-profile, aesthetically pleasing design with weather-resistant, die-cast aluminum housings and shatter-resistant polycarbonate prismatic lens. Their dust-proof, sealed structure has multiple 1/2" conduit entrances on the side. These slim canopy fixtures support pendant mounting and direct surface ceiling mounting options.

All SCM LED fixtures operate on universal voltage (100-277V) with popular color temperatures (5000K and 4000K). Available in 28W, 42W and 59W, these LED fixtures come with Ushio's premium 5-year limited warranty.



## **FEATURES & BENEFITS**

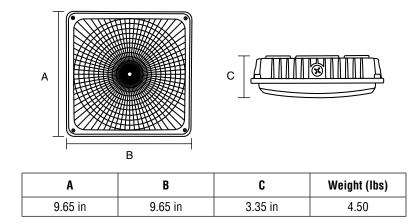
- Energy Saving
- DLC Premium Qualified
- IP65 Outdoor Rated
- Operating Temperature: -4° F to 120° F
- Shatter Resistant Glass
- Dimmable (0-10V)
- Long Life: 50,000 Hours
- 5-Year Limited Warranty

## **APPLICATIONS**

- Perimeter Lighting
- Pathway Lighting
- Entryway Lighting
- Security Lighting

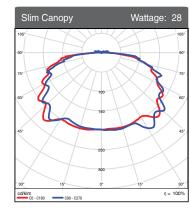


## SPECIFICATIONS



| Watts<br>(W) | Ordering<br>Code | Description          | Color<br>Temp<br>(K) | Lumens<br>(Im) | Beam<br>Angle | CRI | Rated<br>Life<br>(h) | Finish |
|--------------|------------------|----------------------|----------------------|----------------|---------------|-----|----------------------|--------|
| 28           | 1004665          | ••• 28SCM/40K/BK     | 4000                 | 3,236          | 160°          | 70  | 50,000               | Black  |
| 28           | 1004666          | ••• 28SCM/50K/BK     | 5000                 | 3,375          | 160°          | 80  | 50,000               | Black  |
| 42           | 1004667          | ••• 42SCM/40K/BK     | 4000                 | 4,871          | 160°          | 70  | 50,000               | Black  |
| 42           | 1004668          | ••• 42SCM/50K/BK     | 5000                 | 5,003          | 160°          | 70  | 50,000               | Black  |
| 59           | 1004669          | ••• 59SCM/40K/BK     | 4000                 | 6,800          | 160°          | 70  | 50,000               | Black  |
| 59           | 1004670          | ••• 59SCM/50K/BK     | 5000                 | 6,985          | 160°          | 70  | 50,000               | Black  |
| • IP65       | • DLC Premium (  | Qualified • Title 24 |                      |                |               |     |                      |        |

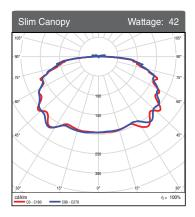
#### **Photometrics Chart**



#### **Zonal Lumen Summary**

| Zone   | Lumens  | Luminaire |  |  |  |  |
|--------|---------|-----------|--|--|--|--|
| 0-30   | 545.95  | 16.90%    |  |  |  |  |
| 0-40   | 973.72  | 30.10%    |  |  |  |  |
| 0-60   | 2033.15 | 62.80%    |  |  |  |  |
| 60-80  | 939.05  | 29.00%    |  |  |  |  |
| 70-80  | 433.05  | 13.40%    |  |  |  |  |
| 90-120 | 37.98   | 1.20%     |  |  |  |  |
| 90-180 | 43.04   | 1.30%     |  |  |  |  |
| 0-180  | 3237.05 | 100.00%   |  |  |  |  |
|        |         |           |  |  |  |  |

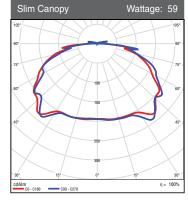
Total Luminaire Efficiency = 100.00%



### Zonal Lumen Summary

|                                      | •       |           |  |  |  |
|--------------------------------------|---------|-----------|--|--|--|
| Zone                                 | Lumens  | Luminaire |  |  |  |
| 0-30                                 | 808.51  | 16.60%    |  |  |  |
| 0-40                                 | 1450.8  | 29.80%    |  |  |  |
| 0-60                                 | 3045.56 | 62.50%    |  |  |  |
| 60-80                                | 1425.98 | 29.30%    |  |  |  |
| 70-80                                | 653.33  | 13.40%    |  |  |  |
| 90-120                               | 54.92   | 1.10%     |  |  |  |
| 90-180                               | 63.28   | 1.30%     |  |  |  |
| 0-180                                | 4873.43 | 100.00%   |  |  |  |
| Total Luminaire Efficiency = 100.00% |         |           |  |  |  |

Total Luminaire Efficiency = 100.00%



#### **Zonal Lumen Summary**

| Zone   | Lumens  | Luminaire |
|--------|---------|-----------|
| 0-30   | 1154.02 | 17.00%    |
| 0-40   | 2096.9  | 30.80%    |
| 0-60   | 4418.05 | 65.00%    |
| 60-80  | 1851.99 | 27.20%    |
| 70-80  | 796.49  | 11.70%    |
| 90-120 | 106.83  | 1.60%     |
| 90-180 | 117.96  | 1.70%     |
| 0-180  | 6801.88 | 100.00%   |
|        |         |           |

Total Luminaire Efficiency = 100.00%



© 2019 Ushio America, Inc. All rights reserved. | 5440 Cerritos Avenue, Cypress, CA 90630 | Toll-free: (800) 838-7446 | www.ushio.com Refer to website for product availability, compliance, and regulations. Specifications may be subject to change without prior notice. Form No. S-LEDFIX-SCM/0619